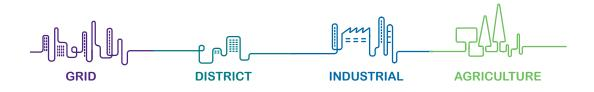




Octave Release 4.01

Ultrasonic Water Meters

A Tuned Measure

















The OCTAVE Ultrasonic Meters

A revolutionary, precise and ultra reliable ultrasonic bulk water meter with no moving parts. With superior hydraulic and batteries that last more than 15 years, the Octave is today's best choice for bulk meters.

Applications

Utilities, Waterworks, Industrial and Agricultural applications

Available Sizes

DN50-DN300 (2"-12") with cast iron body DN40 and DN50 ($1\frac{1}{2}$ "-2") with polymer body DN50- DN200 (2"-8") with stainless steel body

Standards

MID 2004/22/EC (based on OIML R49 EN 14154 and ISO 4064:2005)

AWWA

WRAS

NSF

ACS

Construction

Cast Iron - epoxy coated

Optional: SS316 for sizes 2"-8" (DN50-DN200, only AWWA standard)

or Highly Reinforced Polymer for 1½" and 2" (DN40 and DN50, only threaded version)

All external bolts and nuts are made of stainless steel.

The size of the meter and the direction of flow are cast in raised letters on the outer surface of the case.



Technical Specifications

Maximum Working Pressure	16 bar					
Liquid Temperature	0.1 up to 50 ° C					
Precision Class	ISO 4064 rev.2005, Accuracy class 2					
Configuration	Compact - The display is built in to the unit					
Power Source	size Li-battery: up to 15 years life time					
Environmental Protection	IP 68, Ambient operation temp25°C up to +55°C					
Volume Display Options	1. Net (Forward less reverse) 2. Forward only 3. Reverse only 4. Forward & reverse alternating					
Data Logger	Volumes and alarms data (48KB)					
Connections	1½-2" threaded: with couplings to NPT/ BSP 2"-12" flanged: flanges according to ISO, BS 10 and ANSI 150					
Severity levels	Mechanical class M1 Electromagnetic environment class E1					
Pressure Loss	ΔP 0.16 bar					

Outputs

Outputs						
Analog Output	The Analog Output shows the currently measured flow rate. The Analog Output is a 4 - 20 mA current loop (the end user must supply power to the unit). The Analog Output is programmable for forward and reverse flow (see Operation					
	Manual for more details). The 20mA point is programmable per customer request (To any flow lower than the max flow of the meter).					
Digital (pulse) Output	The Digital (pulse) Output is an open drain transistor output that provides pulse per quantity with these options: 1. Two scaled forward, reverse or net mode pulses					
	 One scaled forward, reverse or net mode pulse and one alarm frequency output Measuring units of the output can be programmed different than displayed units Pulse resolution will be shown on the display for each pulse separately 					
Dry Contact Output	The Dry Contact Output is a dual relay output that provides pulse per quantity with these options: 1. Two scaled forward, reverse or net mode pulses 2. Measuring units of the output can be programmed different than displayed unit Pulse resolution will be shown on the display for each pulse separately Onsite power supply of 12-24 VDC is needed.					
Encoder Output	The Encoder Output is a serial communication collector utilizing UI1203 or UI1204 communication protocol. (Sensus protocol) Pulse output included.					
Modbus Protocol Output	The Modbus Protocol Output has the following available functions: 1. Alarms (battery, empty pipe) 2. AMR serial number 3. Real Time Clock (RTC) 4. Volume units 5. Flow rate units 6. Current flow 7. Flow direction 8. Forward and reverse volumes 9. Flow and volume resolution					
Output Extension Cable	5m extension cable for installation in pits and vaults					



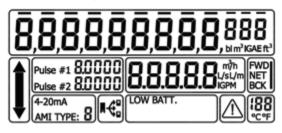





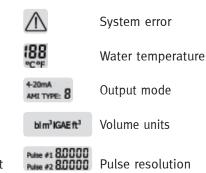




Digital Display







Digital Display

The vacuum sealed (IP68) digital display is equipped with the following:

- a. Forward & reverse flow notification symbol
- b. 12 digits accumulation volume
- c. Programmable decimal point for high resolution
- d. 4 digits for flow rate with automatic floating decimal point
- e. Programmable accumulation units available
- f. Programmable flow rate units available
- g. Alarm display for low battery and fault measuring

The digital display is identical for all sizes or models.

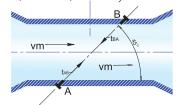
The digital display shall be programmed as ordered by the customer.

The transparent LCD digital display glass lens is made of molded heat treated 6 mm / ¼" glass to ensure against scratching and breakage. Serial number is permanently stamped in the electronic digital display.

Measuring Principle

Imagine two identical swimmers crossing a river on the same diagonal line, one with the flow and the other against the flow. The swimmer moving with the flow needs much less time to reach the opposite bank. Ultrasonic waves behave exactly the same way. The sound wave that flows in the direction of the stream moves faster than the one that flows against the stream. The transit times TAB (Transit time of ultrasonic waves from sensor A to sensor B) and TBA (from sensor B to A) are measured continuously. The time difference (TBA - TAB) is directly

proportional to the mean flow velocity (Vm) of the liquid. The flow rate is a result of the velocity multiplied by the cross section area of the flow tube size.



Octave Features

- Excellent long-term stability and reliability
- Rugged mechanical design Submersible (IP68)
- Bi-directional including bi-directional outputs (digital and analog)
- Flexible data formats including flow directions, flow rates and volumes
- AMR and cellular networks ready with alerts and statistic features
- Multiline LCD
- Programmable Display (units and outputs resolution)
- EMI / RFI Protection

Extremely sensitive and accurate in low flows



ultra reliable metering



Octave Line-Up of Advanced Ultrasonic Water Metering

The Octave family of products offers the water metering field advanced technologies with exceptional levels of accuracy which are suitable for four different applications:









Octave is a revolutionary precise and exceptionally reliable ultrasonic bulk water meter, perfectly suitable for large projects, as key meters in grids and DMA (District Metered Areas). The Octave combines superior hydraulic characteristics with advanced alert, data and statistical

- The world's leading solution for handling bulk flow rates
- Diameter sizes from 2"up to 12"

features.

- Made with highly durable materials epoxy coating, cast iron and more
- Reliability at the highest level





All of the recognized advantages of Octave, featuring with highly durable materials - cast iron complex, polymeric materials and a variety of new diameter sizes. Suitable for use in medium flow rates from apartment buildings to small neighborhoods/housing projects:

- Polymeric version available in diameter sizes 1½" and 2"
- Reduced weight to ease load on the plumbing systems and prevent distortions
- Low friction sensibility and high durability time
- Cost effective
- Made from recyclable materials
- Sizes 2"-4" in cast iron complete the range for district uses

INDUSTRIAL

The Octave Stainless Steel is especially suited to water metering in challenging environments such as production plants, mining and industrial processes (AWWA Standard

- Diameter sizes from 2"up to 8" (ANSI flanges only!)
- Reliable operation in harsh environments
- Suitable for handling aggressive water in industrial processes
- Low friction sensibility and high durability over time





For agricultural appliances the Octave is perfectly suitable as main meter with it's high accuracy, low headloss, electronic information options and diverse electrical outputs.

- Diameter sizes from 2"up to 12"
- No moving parts
- Reliable and accurate











Technical Information

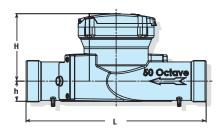
Dimensions

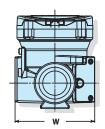
Model		Octave									
Nominal size	(mm)	40 Threaded	50 Threaded	50	65	80	100	150	200	250	300
	(inch)	1½ Threaded	2 Threaded	2	2.5	3	4	6	8	10	12
L - Length without couplings (mm)		300	300	200	200	225	250	300	350	449	499
W - Width (mm)		113	113	165	185	200	220	285	340	406	489
H - Height (mm)		155	155	194	210	210	223	282	332	383	456
h - Height (mm)		35	35	40	90	90	103	140	165	203	245
Weight (kg) - cast iron body			8	9	11.5	13	15	32	45	68	96
Weight (kg) - polymer body		1.4	1.45								

Dimensions Stainless Steel Meters

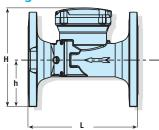
Mode	Octave Stainless Steel							
Nominal size	(mm)	50	80	100	150	200		
	(inch)	2	3	4	6	8		
L - Length without couplings (mm)		254	305	356	457	508		
W - Width (mm)		147	190	229	280	343		
H - Height (mm)		165	216	250	276	327		
h - Height (mm)		53	90	115	130	162		
Weight (kg)- stainless steel body		5.5	11.5	17	27	51		

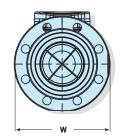
Threaded





Flanged



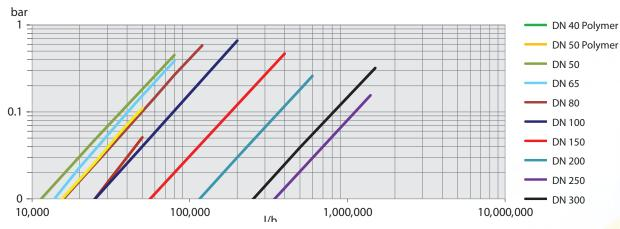


Meter Performance Acc. ISO 4064- rev. 2005

flowrate m³/h	meter size									
	DN	DN	DN	DN	DN	DN	DN	DN	DN	
	40 - 1½"	50 - 2"	65 - 2.5"	80 - 3"	100 - 4"	150 - 6"	200 - 8"	250 - 10"	300 - 12"	
Q1 Minimum flow rate	0.160	0.080	0.080	0.125	0.200	0.500	0.800	2	2	
Q2 Transitional flow rate	0.256	0.125	0.125	0.200	0.320	0.800	1.280	3.2	3.2	
Q3 Permanent flow rate	40	40	40	63	100	250	400	1000	1000	
Q4 Overload flow rate	50	50	50	80	125	313	500	1250	1250	
Q3/Q1 (R)	250	500	500	500	500	500	500	500	500	
starting flow	0.025	0.025	0.025	0.025	0.025	0.2	0.2	0.5	0.5	



Head Loss Curve 11/2" - 12"



Installation Requirements

• The meter must be full with water all the time

• For details view the installation manual

For the most updated version, please check our website: www.arad.co.il







Arad Ltd. www.arad.co.il



Arad Technologies Ltd. www.aradtec.com



Master Meter, Inc. www.mastermeter.com





Cicasa www.cicasa.com **ARAD CHINA**

Arad Metering Technologies www.aradmetering.com



ARAM www.aram.co.il