SPECIFICATION SHEET: 85 PUMP SERIES

STENNER PUMPS

SINGLE HEAD ADJUSTABLE OUTPUT

MODELS

- 85MHP5 · 85M1 · 85MHP17 · 85M2
- · 85MHP40 · 85M3
 - · 85M4
 - · 85M5

SINGLE HEAD FIXED OUTPUT

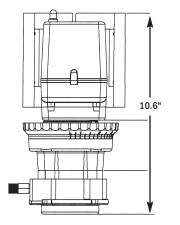


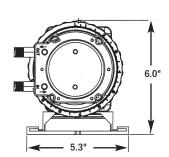
MODELS

- 85MPHP5
- · 85MPHP17 · 85MP2
- · 85MPHP40 · 85MP3
 - · 85MP4

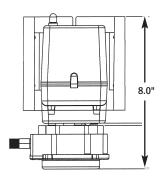
· 85MP1

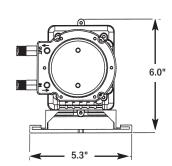
· 85MP5





SHIPPING WEIGHT 9 lbs (4 kg)





SHIPPING WEIGHT 8 lbs (3.6 kg)











PRODUCT LISTINGS VARY BY MODEL. CONTACT FACTORY FOR DETAILS.

FEATURES

- · Positive displacement pump
- · 3-point roller design assists in anti-siphon protection.
- · Pump head requires no valves, allows for easy maintenance.
- · Self-priming against maximum working pressure, foot valve not required.
- · Pump does not lose prime or vapor lock.
- · Pumps off-gassing solutions and can run dry.
- · Output volume is not affected by back pressure.

- · Injection check valve included with 85MHP & 85MPHP models.
- · Easy to change pump tube; lubrication is not required.
- · Pump tubes and pump heads interchange between models.
- · Models tested by WQA to conform to ANSI/NSF STD 61. Adjustable models tested by ETL to conform to ANSI/NSF STD 50.
- · All pump accessories included allow a fast and easy installation.



SPECIFICATION SHEET: 85 PUMP SERIES

STENNER PUMPS

SPECIFICATIONS

OUTPUT RANGE

adjustable models only, 5%-100%, 2.5% increments

MAXIMUM WORKING PRESSURE
100psi (1.7 bar) for the following models

85MHP5, 85MHP17, 85MHP40, 85MPHP5, 85MPHP17, 85MPHP40

25 psi (6.9 bar) for the following models 85M1, 85M2, 85M3, 85M4, 85M5, 85MP1, 85MP2, 85MP3, 85MP4, 85MP5

MAXIMUM AMBIENT and FLUID TEMPERATURE 125°F (52°C)

MAXIMUM SUCTION LIFT

25' vertical lift

MOTOR TYPE

1/30 HP, shaded pole, class B

FINAL MOTOR RPM

44

DUTY CYCLE

Continuous

MOTOR VOLTAGE (AMP DRAW)

120V 60Hz 1PH (1.7)

220V 60Hz 1PH (0.9)

230V 50Hz 1PH (0.9) International

250V 50Hz 1PH (0.9) International

POWER CORD PLUG END

120V 60Hz - NEMA 5/15, 230V 50Hz - CEE 7/VII 220V 60Hz - NEMA 6/15, 250V 50Hz - CEE 7/VII

WET END COMPONENTS

PERISTALTIC TUBE

Santoprene® *FDA approved optional Tygothane®** FDA approved

TUBE FITTINGS, COMPRESSION NUTS
Type 1 rigid PVC-NSF listed

SUCTION STRAINER & WEIGHT

Type 1 rigid PVC body, ceramic weight - NSF listed

SUCTION/DISCHARGE TUBING & FERRULES LDPE polyethylene, NSF and FDA approved

CHECK VALVE (injection fitting & body) Type 1 rigid PVC-NSF listed

CHECK VALVE DUCKBILL
Santonrene®* FDA Approved

Santoprene®* FDA Approved Pellathane®† (with Tygothane® tube)

OTHER COMPONENTS

ALL PUMP HOUSINGS GE Lexan®†† Polycarbonate

PUMP HEAD ROLLERS HDPE

ROLLER BUSHINGS

Bronze Oilite

ALL FASTENERS

Stainless Steel

POWER CORD TYPE SJTOW

- *Santoprene* is a registered trademark of Advanced Elastomer System.
- **Tygothane* is a registered trademark of Saint-Gobain Performance Plastics.
- *Pellathane* is a registered trademark of The Dow Company.

 **Lexan* is a registered trademark of General Electric.

 Consult General Electric for chemical resistance of Lexan*.

ACCESSORY KIT SHIPPED WITH EACH PUMP

- 3 connecting nuts 1/4" or 3/8"
- 3 ferrules 1/4" or 6mm Europe OR 2 ferrules 3/8"
- 1 injection check valve 26-100 psi (1.7-6.9 bar) OR 1 injection fitting 0-25 psi (0-1.7 bar)
- 1 weighted suction line strainer 1/4", 3/8" or 6mm *Europe*
- 1 20' roll suction/discharge tubing 1/4" or 3/8', white or UV black OR 6 mm white *Europe*
- 1 spare pump tube
- 1 mounting bracket
- 1 manual

85 SERIES PUMP ADJUSTABLE OUTPUT

OJ JENIEJ I	- OWIF ADJUSTA	DEL OUT	Approximate Outputs @ 60 Hz						Approximate Outputs @ 50 Hz		
Single Head Model	Maximum Pressure	Pump Tube Number	gallons per day	liters per day	gallons per hour	liters per hour	ounces per minute	milliliters per minute	liters per day	liters per hour	milliliters per minute
85MHP5* 85M1	100 psi (6.9 bar) 25 psi (1.7 bar)	#1 #1	0.3 to 5.0	1.1 to 18.9	0.01 to 0.21	0.05 to 0.79	0.03 to 0.44	0.76 to 13.13	0.9 to 15.1	0.04 to 0.63	0.52 to 10.49
85MHP17* 85M2	100 psi (6.9 bar) 25 psi (1.7 bar)	#2 #2	0.8 to 17.0	3.0 to 64.4	0.03 to 0.71	0.13 to 2.68	0.07 to 1.51	2.08 to 44.65	2.4 to 51.5	0.10 to 2.15	1.67 to 35.76
85MHP40* 85M3	100 psi (6.9 bar) 25 psi (1.7 bar)	#7 #3	2.0 to 40.0	7.6 to 151.4	0.08 to 1.67	0.32 to 6.31	0.18 to 3.55	5.27 to 105.14	6.1 to 121.1	0.25 to 5.05	4.24 to 84.10
85M4	25 psi (1.7 bar)	#4	3.0 to 60.0	11.4 to 227.1	0.13 to 2.50	0.48 to 9.46	0.27 to 5.33	7.92 to 157.71	9.1 to 181.7	0.38 to 7.57	6.32 to 126.18
85M5	25 psi (1.7 bar)	#5	4.3 to 85.0	16.3 to 321.8	0.18 to 3.54	0.68 to 13.40	0.38 to 7.55	11.32 to 223.40	13.0 to 257.4	0.54 to 10.73	9.03 to 178.75

^{*}Pump supplied with injection check valve for 26-100 psi (1.7-6.9 bar) applications

85 SERIES PUMP FIXED OUTPUT

			Approximate Outputs @ 60 Hz						Approximate Outputs @ 50 Hz			
Single Head Model	Maximum Pressure	Pump Tube Number	gallons per day	liters per day	gallons per hour	liters per hour	ounces per minute	milliliters per minute	liters per day	liters per hour	milliliters per minute	
85MPHP5* 85MP1	100 psi (6.9 bar) 25 psi (1.7 bar)	#1 #1	5.0	18.9	0.21	0.79	0.44	13.13	15.1	0.63	10.49	
85MPHP17* 85MP2	100 psi (6.9 bar) 25 psi (1.7 bar)	#2 #2	17.0	64.4	0.71	2.68	1.51	44.65	51.5	2.15	35.76	
85MPHP40* 85MP3	100 psi (6.9 bar) 25 psi (1.7 bar)	#7 #3	40.0	151.4	1.67	6.31	3.55	105.14	121.1	5.05	84.10	
85MP4	25 psi (1.7 bar)	#4	60.0	227.1	2.50	9.46	5.33	157.71	181.7	7.57	126.18	
85MP5	25 psi (1.7 bar)	#5	85.0	321.8	3.54	13.40	7.55	223.40	257.4	10.73	178.75	

^{*}Pump supplied with injection check valve for 26-100 psi (1.7-6.9 bar) applications